BBM 413 Fundamentals of Image Processing

Erkut Erdem
Dept. of Computer Engineering
Hacettepe University

Edge Detection Hough Transform

Review - Low-pass, Band-pass, Highpass filters


low-pass:








High-pass / band-pass:







Slide credit: A. Efros

Review - Signals and Images

A signal is composed of low and high frequency components



low frequency components: smooth / piecewise smooth

Neighboring pixels have similar brightness values You're within a region

high frequency components: oscillatory

Neighboring pixels have different brightness values You're either at the edges or noise points

Today

- Edge detection
 - Difference filters
 - Laplacian of Gaussian
 - Canny edge detection
- · Boundary detection
 - Hough transform

Today

- Edge detection
 - Difference filters
 - Laplacian of Gaussian
 - Canny edge detection
- Boundary detection
 - Hough transform

Edge detection

- **Goal:** Identify sudden changes (discontinuities) in an image
 - Intuitively, most semantic and shape information from the image can be encoded in the edges
 - More compact than pixels
- Ideal: artist's line drawing (but artist is also using object-level knowledge)



Slide credit: D. Lowe

Why do we care about edges?

• Extract information, recognize objects



· Recover geometry and viewpoint



Source: J. Hays


Closeup of edges



Slide credit: D. Hoiem

Closeup of edges





Slide credit: D. Hoiem

Closeup of edges





Slide credit: D. Hoiem

Closeup of edges






Slide credit: D. Hoiem

What causes an edge?

Reflectance change: appearance information, texture

Change in surface orientation: shape

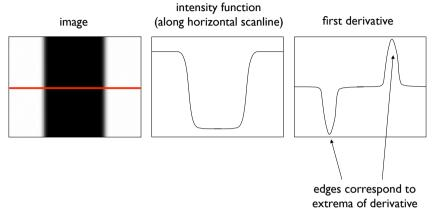


Depth discontinuity: object boundary

Cast shadows


Characterizing edges

 An edge is a place of rapid change in the image intensity function



Slide credit: K. Grauman

Partial derivatives of an image



Which shows changes with respect to x?

Slide credit: K. Grauman

Derivatives with convolution

For 2D function f(x,y), the partial derivative is:

$$\frac{\partial f(x,y)}{\partial x} = \lim_{\varepsilon \to 0} \frac{f(x+\varepsilon,y) - f(x,y)}{\varepsilon}$$

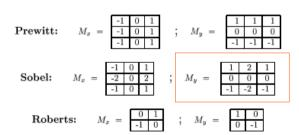
For discrete data, we can approximate using finite differences:

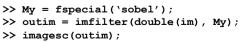
$$\frac{\partial f(x,y)}{\partial x} \approx \frac{f(x+1,y) - f(x,y)}{1}$$

To implement above as convolution, what would be the associated filter?

Slide credit: K. Grauman

Assorted finite difference filters





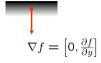
>> colormap gray;



Image gradient

• The gradient of an image: $\nabla f = \left[rac{\partial f}{\partial x}, rac{\partial f}{\partial y}
ight]$

$$\nabla f = \left[\frac{\partial f}{\partial x}, 0\right]$$





The gradient points in the direction of most rapid increase in intensity

• How does this direction relate to the direction of the edge?

The gradient direction is given by $\theta=\tan^{-1}\left(\frac{\partial f}{\partial y}/\frac{\partial f}{\partial x}\right)$

The edge strength is given by the gradient magnitude

$$\|\nabla f\| = \sqrt{\left(\frac{\partial f}{\partial x}\right)^2 + \left(\frac{\partial f}{\partial y}\right)^2}$$

Slide credit: S. Seitz

Original Image



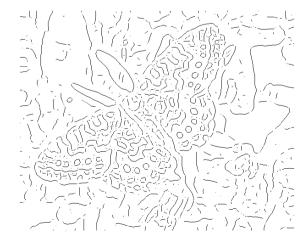
Slide credit: K. Grauman

Gradient magnitude image

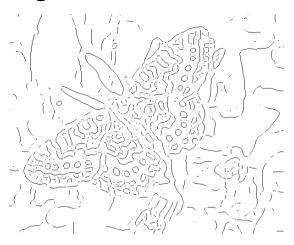


Slide credit: K. Grauman

Thresholding gradient with a lower threshold



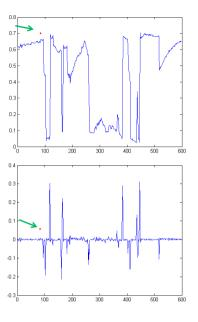
Thresholding gradient with a higher threshold



Slide credit: K. Grauman

Intensity profile

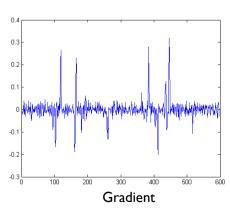




Slide credit: D. Hoiem

With a little Gaussian noise

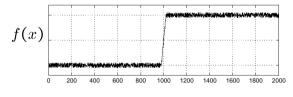


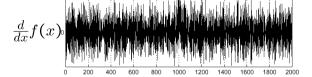


Slide credit: D. Hoiem

Effects of noise

- Consider a single row or column of the image
 - Plotting intensity as a function of position gives a signal





Where is the edge?

Slide credit: S. Seitz


Effects of noise

- Difference filters respond strongly to noise
 - Image noise results in pixels that look very different from their neighbors
 - Generally, the larger the noise the stronger the response
- What can we do about it?

Slide credit: D. Forsyth

Smoothing with a Gaussian

Recall: parameter σ is the "scale" / "width" / "spread" of the Gaussian kernel, and controls the amount of smoothing.







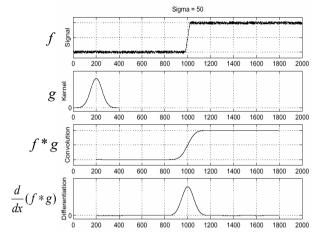






Slide credit: K. Grauman

Solution: smooth first



• To find edges, look for peaks in

Slide credit: S. Seitz

Effect of σ on derivatives







 σ = I pixel

 σ = 3 pixels

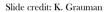
The apparent structures differ depending on Gaussian's scale parameter.

Larger values: larger scale edges detected Smaller values: finer features detected

So, what scale to choose?

It depends what we're looking for.







Smoothing and Edge Detection

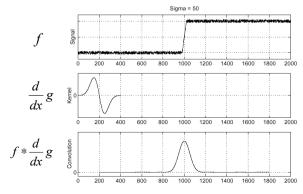
- While eliminating noise via smoothing, we also lose some of the (important) image details.
 - Fine details
 - Image edges
 - etc.
- What can we do to preserve such details?
 - Use edge information during denoising!
 - This requires a definition for image edges.

Chicken-and-egg dilemma!

• Edge preserving image smoothing (Next week's topic!)

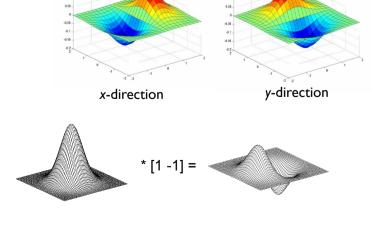
Derivative theorem of convolution

- Differentiation is convolution, and convolution is associative:
- This saves us one operation: $\frac{d}{dx}(f*g) = f*\frac{d}{dx}g$



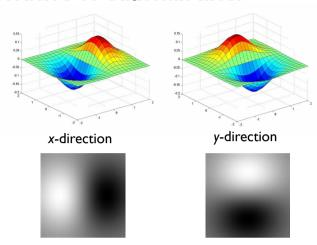
Slide credit: S. Seitz

Derivative of Gaussian filter



Slide credit: S. Lazebnik

Derivative of Gaussian filter



· Which one finds horizontal/vertical edges?

Slide credit: S. Lazebnik

Reading Assignment #4



Theory of Edge Detection

D. Marr and E. Hildreth

Proc. R. Soc. Lond. B 1980 207. 187-217

- One of the 60 seminal articles appeared in the journal Philosophical Transactions, which is made available online due to the celebration of 350th birthday of the Royal Society in 2010.
 - [http://trailblazing.royalsociety.org]
- Due on 21st of December

Smoothing vs. derivative filters

Smoothing filters

- Gaussian: remove "high-frequency" components; "low-pass" filter
- Can the values of a smoothing filter be negative?
- What should the values sum to?
 - One: constant regions are not affected by the filter

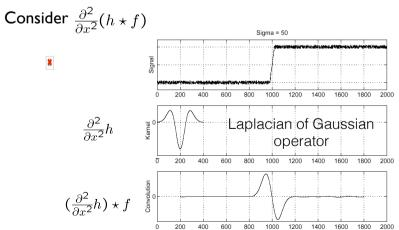
Derivative filters

- Derivatives of Gaussian
- Can the values of a derivative filter be negative?
- What should the values sum to?
 - Zero: no response in constant regions
- High absolute value at points of high contrast



Slide credit: S. Lazebnik


Laplacian of Gaussian

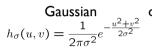



Where is the edge?

Zero-crossings of bottom graph

2D edge detection filters







derivative of Gaussian $\frac{\partial}{\partial x}h_{\sigma}(u,v)$



Laplacian of Gaussian

• The Laplacian operator:

$$\nabla^2 f = \frac{\partial^2 f}{\partial x^2} + \frac{\partial^2 f}{\partial y^2}$$

Slide credit: K. Grauman


Laplacian of Gaussian



convolution with $\nabla^2 h_{\sigma}(u,v)$

Source: D. Marr and E. Hildreth (1980)

Laplacian of Gaussian



original image

Source: D. Marr and E. Hildreth (1980)

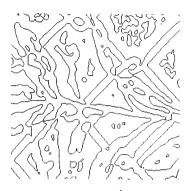
Laplacian of Gaussian



convolution with $\nabla^2 h_\sigma(u,v)$ (pos. values – white, neg. values – black)

Source: D. Marr and E. Hildreth (1980)

Laplacian of Gaussian



zero-crossings

Source: D. Marr and E. Hildreth (1980)

The Canny edge detector



original image (Lena)

Slide credit: K. Grauman

Designing an edge detector

- Criteria for a good edge detector:
 - Good detection: the optimal detector should find all real edges, ignoring noise or other artifacts
 - Good localization
 - the edges detected must be as close as possible to the true edges
 - the detector must return one point only for each true edge point
- Cues of edge detection
 - Differences in color, intensity, or texture across the boundary
 - Continuity and closure
 - High-level knowledge

Slide credit: L. Fei-Fei

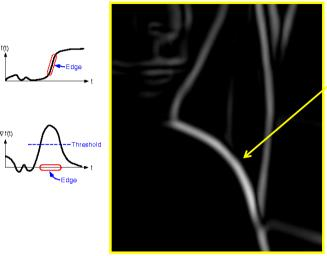
The Canny edge detector





thresholding

The Canny edge detector



How to turn these thick regions of the gradient into curves?

Slide credit: K. Grauman

Slide credit: K. Grauman


The Canny Edge Detector

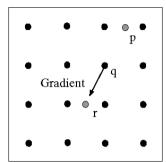


Problem: pixels along this edge didn't survive the thresholding

thinning (non-maximum suppression)

Non-maximum suppression





Check if pixel is local maximum along gradient direction, select single max across width of the edge

- requires checking interpolated pixels p and r

Slide credit: K. Grauman

Hysteresis thresholding

- Threshold at low/high levels to get weak/strong edge pixels
- Do connected components, starting from strong edge pixels



Slide credit: J. Hays

Hysteresis thresholding

- Check that maximum value of gradient value is sufficiently large
 - drop-outs? use **hysteresis**
 - use a high threshold to start edge curves and a low threshold to continue them.



Slide credit: S. Seitz

Hysteresis thresholding



high threshold (strong edges)



low threshold (weak edges)



hysteresis threshold

Hysteresis thresholding



original image



high threshold (strong edges) Slide credit: L. Fei-Fei



low threshold (weak edges)




hysteresis threshold

Recap: Canny edge detector

- I. Filter image with derivative of Gaussian
- 2. Find magnitude and orientation of gradient
- 3. Non-maximum suppression:
 - Thin wide "ridges" down to single pixel width
- 4. Linking and thresholding (hysteresis):
 - Define two thresholds: low and high
 - Use the high threshold to start edge curves and the low threshold to continue them
- MATLAB: edge(image, 'canny');

Effect of σ (Gaussian kernel spread/size)



The choice of σ depends on desired behavior

- large σ detects large scale edges
- small σ detects fine features

Slide credit: S. Seitz

Edge detection is just the beginning...

human segmentation

gradient magnitude







Berkeley segmentation database: http://www.eecs.berkeley.edu/Research/Projects/CS/vision/grouping/segbench/

Source: S. Lazebnik

Low-level edges vs. perceived contours













Background


Slide credit: K. Grauman

Texture

Shadows

Learn from humans which combination of features is most indicative of a "good" contour?

[D. Martin et al. PAMI 2004]



Human-marked segment boundaries

Today

- Edge detection
 - Difference filters
 - Laplacian of Gaussian
 - Canny edge detection
- Boundary detection
 - Hough transform

Fitting

Want to associate a model with observed features















[Fig from Marszalek & Schmid, 2007]

For example, the model could be a line, a circle, or an arbitrary shape.

Slide credit: K. Grauman

Edges vs. Boundaries

- Edges
 - abrupt changes in the intensity
 - discontinuities in intensity values
 - a local entity
- · Edge detection may result in
 - Breaks in the edges due to non-uniform illumination
 - Spurious edges
- Boundaries
 - related to regions
 - a global entity
 - assemble of meaningful edge points
- · Boundary detection requires grouping or fitting

Fitting: Main idea

- Choose a parametric model to represent a set of features
- Membership criterion is not local
 - Can't tell whether a point belongs to a given model just by looking at that point
- Three main questions:
 - What model represents this set of features best?
 - Which of several model instances gets which feature?
 - How many model instances are there?
- Computational complexity is important
 - It is infeasible to examine every possible set of parameters and every possible combination of features

Slide credit: L. Lazebnik

Example: Line fitting

- Why fit lines?
 - Many objects characterized by presence of straight lines







Wait, why aren't we done just by running edge detection?


Slide credit: K. Grauman

Voting

- It's not feasible to check all combinations of features by fitting a model to each possible subset.
- **Voting** is a general technique where we let the features vote for all models that are compatible with it.
 - Cycle through features, cast votes for model parameters.
 - Look for model parameters that receive a lot of votes.
- Noise & clutter features will cast votes too, but typically their votes should be inconsistent with the majority of "good" features.

Slide credit: K. Grauman

Difficulty of line fitting



- ://.::.
- Extra edge points (clutter), multiple models:
 - which points go with which line, if any?
- Only some parts of each line detected, and some parts are missing:
 - how to find a line that bridges missing evidence?
- Noise in measured edge points, orientations:
 - how to detect true underlying parameters?

Slide credit: K. Grauman

Fitting lines: Hough transform

- Given points that belong to a line, what is the line?
- How many lines are there?
- Which points belong to which lines?
- Hough Transform is a voting technique that can be used to answer all of these questions.

Main idea:

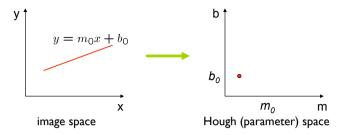
- I. Record vote for each possible line on which each edge point lies.
- 2. Look for lines that get many votes.







Finding lines in an image: Hough space

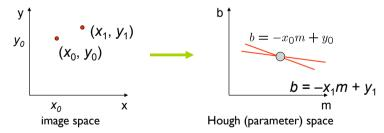


Connection between image (x,y) and Hough (m,b) spaces

- A line in the image corresponds to a point in Hough space
- To go from image space to Hough space:
 - given a set of points (x,y), find all (m,b) such that y = mx + b

Slide credit: S. Seitz

Finding lines in an image: Hough space

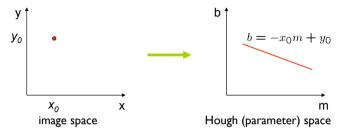


What are the line parameters for the line that contains both (x_0, y_0) and (x_1, y_1) ?

- It is the intersection of the lines $b = -x_0m + y_0$ and $b = -x_1m + y_1$

Slide credit: K. Grauman

Finding lines in an image: Hough space

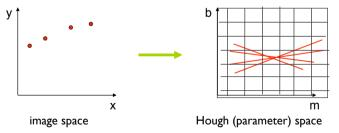


Connection between image (x,y) and Hough (m,b) spaces

- A line in the image corresponds to a point in Hough space
- To go from image space to Hough space:
 - given a set of points (x,y), find all (m,b) such that y = mx + b
- What does a point (x_0, y_0) in the image space map to?
 - Answer: the solutions of $b = -x_0m + y_0$
 - this is a line in Hough space

Slide credit: S. Seitz

Finding lines in an image: Hough space

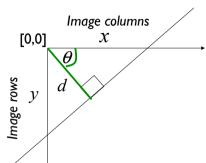


How can we use this to find the most likely parameters (m,b) for the most prominent line in the image space?

- Let each edge point in image space *vote* for a set of possible parameters in Hough space
- Accumulate votes in discrete set of bins; parameters with the most votes indicate line in image space.

Polar representation for lines

Issues with usual (m,b) parameter space: can take on infinite values, undefined for vertical lines.



d: perpendicular distance from line to origin

heta : angle the perpendicular makes with the x-axis

$$x\cos\theta - y\sin\theta = d$$

Point in image space → sinusoid segment in Hough space

Slide credit: K. Grauman

Hough transform algorithm

Using the polar parameterization:

$$x\cos\theta - y\sin\theta = d$$

Basic Hough transform algorithm

- I. Initialize H[d, Θ]=0
- 2. for each edge point I[x,y] in the image

for
$$\Theta = [\Theta_{\min} \text{ to } \Theta_{\max}]$$
 // some quantization $d = x \cos \theta - y \sin \theta$

$$H[d, \Theta] += I$$

- 3. Find the value(s) of (d, $\Theta)$ where H[d, $\Theta]$ is maximum
- 4. The detected line in the image is given by $d = x \cos \theta y \sin \theta$

Time complexity (in terms of number of votes per pt)?

Slide credit: S. Seitz

H: accumulator array (votes)

Θ

Hough transform algorithm


Original image



Canny edges



Vote space and top peaks




Slide credit: K. Grauman

Hough transform algorithm



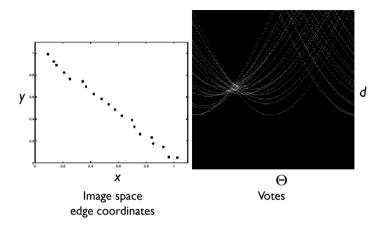






Showing longest segments found

Impact of noise on Hough



What difficulty does this present for an implementation?

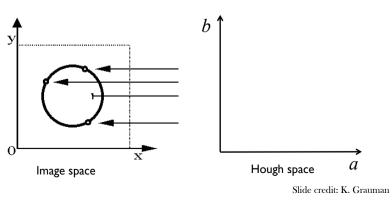
Slide credit: K. Grauman

Hough transform for circles

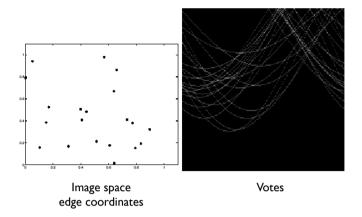
• Circle: center (a,b) and radius r

$$(x_i - a)^2 + (y_i - b)^2 = r^2$$

• For a fixed radius r, unknown gradient direction



Impact of noise on Hough



Here, everything appears to be "noise", or random edge points, but we still see peaks in the vote space.

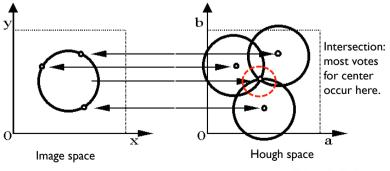
Slide credit: K. Grauman

Hough transform for circles

• Circle: center (a,b) and radius r

$$(x_i - a)^2 + (y_i - b)^2 = r^2$$

• For a fixed radius r, unknown gradient direction

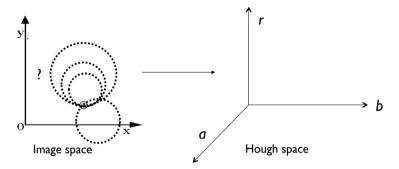


Hough transform for circles

• Circle: center (a,b) and radius r

$$(x_i - a)^2 + (y_i - b)^2 = r^2$$

· For an unknown radius r, unknown gradient direction



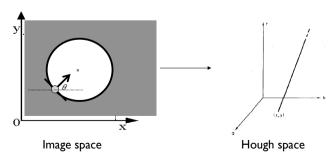
Slide credit: K. Grauman

Hough transform for circles

• Circle: center (a,b) and radius r

$$(x_i - a)^2 + (y_i - b)^2 = r^2$$

- For an unknown radius r, \boldsymbol{known} gradient direction



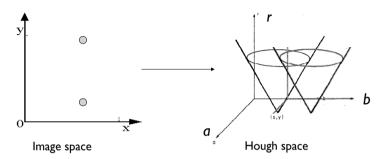
Slide credit: K. Grauman

Hough transform for circles

• Circle: center (a,b) and radius r

$$(x_i - a)^2 + (y_i - b)^2 = r^2$$

• For an unknown radius r, unknown gradient direction



Slide credit: K. Grauman

Hough transform for circles

For every edge pixel (x,y):

For each possible radius value r:

For each possible gradient direction θ :

// or use estimated gradient at (x,y)

 $a = x - r \cos(\theta) // \text{column}$

 $b = y + r \sin(\theta) // row$

H[a,b,r] += I


end

end

Time complexity per edgel?

Check out online demo : http://www.markschulze.net/java/hough/ Slide credit: K. Grauman

Example: detecting circles with Hough



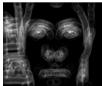
Note: a different Hough transform (with separate accumulators) was used for each circle radius (quarters vs. penny).

Slide credit: K. Grauman

Example: iris detection









Gradient+threshold

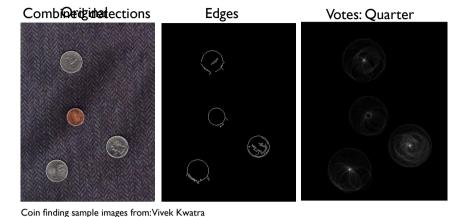
Hough space (fixed radius)

Max detections

Hemerson Pistori and Eduardo Rocha Costa http://rsbweb.nih.gov/ij/plugins/hough-circles.html

Slide credit: K. Grauman

Example: detecting circles with Hough



Slide credit: K. Grauman

Voting: practical tips

- Minimize irrelevant tokens first
- Choose a good grid / discretization

Too fine ?

Too coarse

- Vote for neighbors, also (smoothing in accumulator array)
- Use direction of edge to reduce parameters by \boldsymbol{I}
- To read back which points voted for "winning" peaks, keep tags on the votes.

Hough transform: pros and cons

Pros

- All points are processed independently, so can cope with occlusion, gaps
- Some robustness to noise: noise points unlikely to contribute *consistently* to any single bin
- · Can detect multiple instances of a model in a single pass

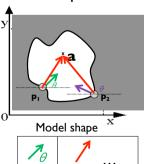
Cons

- Complexity of search time increases exponentially with the number of model parameters
- Non-target shapes can produce spurious peaks in parameter space
- Quantization: can be tricky to pick a good grid size

Slide credit: K. Grauman

Generalized Hough Transform

 Define a model shape by its boundary points and a reference point.



Offline procedure:

At each boundary point, compute displacement vector: $\mathbf{r} = \mathbf{a} - \mathbf{p}_i$.

Store these vectors in a table indexed by gradient orientation θ .

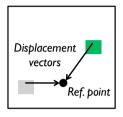
[Dana H. Ballard, Generalizing the Hough Transform to Detect Arbitrary Shapes, 1980]

Slide credit: K. Grauman

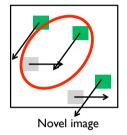
Generalized Hough Transform

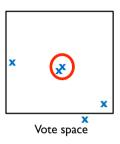
• What if we want to detect arbitrary shapes?

Intuition:



Model image





Now suppose those colors encode gradient directions...

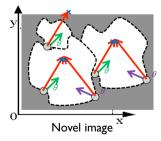
Slide credit: K. Grauman

Generalized Hough Transform

Detection procedure:

For each edge point:

- Use its gradient orientation $\,\theta\,$ to index into stored table
- Use retrieved **r** vectors to vote for reference point

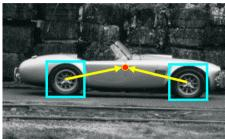


\mathcal{I}_{θ}	1
κ θ	
÷	

Assuming translation is the only transformation here, i.e., orientation and scale are fixed.

Generalized Hough for object detection

• Instead of indexing displacements by gradient orientation, index by matched local patterns.





"visual codeword" with displacement vectors

training image

B. Leibe, A. Leonardis, and B. Schiele,

<u>Combined Object Categorization and Segmentation with an Implicit Shape Model</u>,

ECCV Workshop on Statistical Learning in Computer Vision 2004

Slide credit: S. Lazebnik

Summary

- Edge detection
 - Difference filters
 - · Laplacian of Gaussian
 - Canny edge detection
- Boundary detection
 - Hough transform

Generalized Hough for object detection

 Instead of indexing displacements by gradient orientation, index by "visual codeword"



test image

B. Leibe, A. Leonardis, and B. Schiele,

<u>Combined Object Categorization and Segmentation with an Implicit Shape Model</u>,

ECCV Workshop on Statistical Learning in Computer Vision 2004

Slide credit: S. Lazebnik

Next week

• Image segmentation