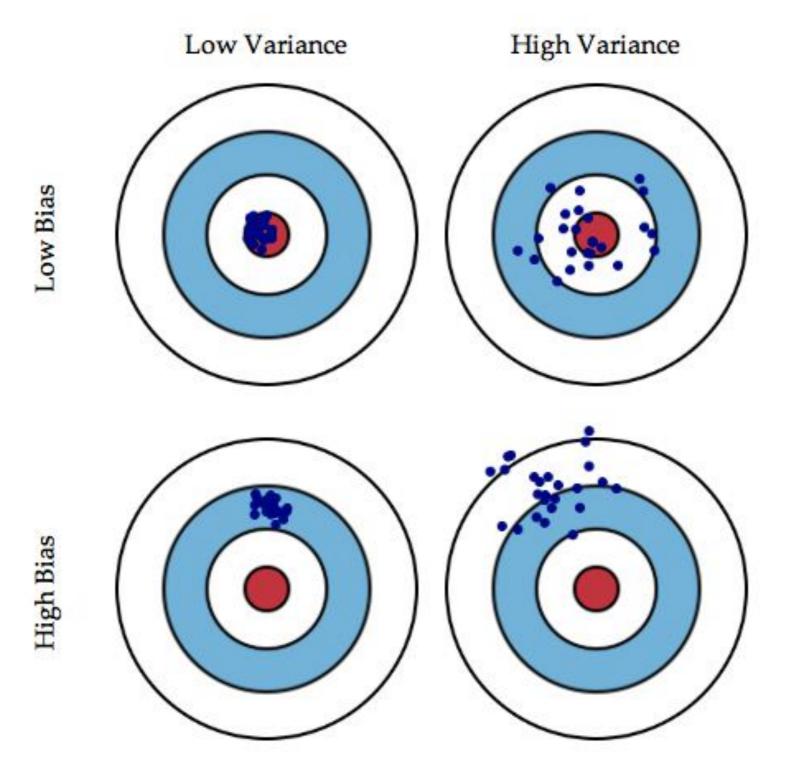


Lecture 20: AdaBoost



Last time... Bias/Variance Tradeoff



Graphical illustration of bias and variance.

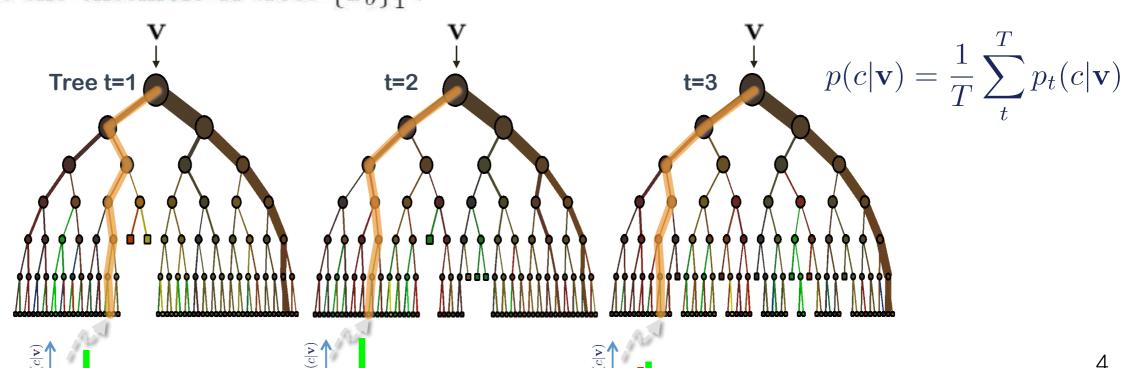
Last time... Bagging

- Leo Breiman (1994)
- Take repeated bootstrap samples from training set D.
- Bootstrap sampling: Given set D containing N training examples, create D' by drawing N examples at random with replacement from D.
- Bagging:
 - Create *k* bootstrap samples D₁ ... D_k.
 - Train distinct classifier on each D_i.
 - Classify new instance by majority vote / average.

$$Var(Bagging(L(x,D))) = \frac{Var(L(x,D))}{N}$$

Last time... Random Forests

- 1. For b = 1 to B:
 - (a) Draw a bootstrap sample \mathbf{Z}^* of size N from the training data.
 - (b) Grow a random-forest tree T_b to the bootstrapped data, by recursively repeating the following steps for each terminal node of the tree, until the minimum node size n_{min} is reached.
 - i. Select m variables at random from the p variables.
 - Pick the best variable/split-point among the m.
 - iii. Split the node into two daughter nodes.
- 2. Output the ensemble of trees $\{T_b\}_1^B$.



Boosting

Boosting Ideas

- Main idea: use weak learner to create strong learner.
- Ensemble method: combine base classifiers returned by weak learner.
- Finding simple relatively accurate base classifiers often not hard.
- But, how should base classifiers be combined?

Example: "How May I Help You?"

- Goal: automatically categorize type of call requested by phone customer (Collect, CallingCard, PersonToPerson, etc.)
 - yes I'd like to place a collect call long distance please (Collect)
 - operator I need to make a call but I need to bill it to my office (ThirdNumber)
 - yes I'd like to place a call on my master card please (CallingCard)
 - I just called a number in sioux city and I musta rang the wrong number because I got the wrong party and I would like to have that taken off of my bill (BillingCredit)

Observation:

- easy to find "rules of thumb" that are "often" correct
 - e.g.: "IF 'card' occurs in utterance THEN predict 'CallingCard'"
- hard to find single highly accurate prediction rule

- Instead of learning a single (weak) classifier, learn many weak classifiers that are good at different parts of the input space
- Output class: (Weighted) vote of each classifier
 - Classifiers that are most "sure" will vote with more conviction
 - Classifiers will be most "sure" about a particular part of the space
 - On average, do better than single classifier!


But how do you????

- force classifiers to learn about different parts of the input space?
- weigh the votes of different classifiers?

Boosting [Schapire, 1989]

- Idea: given a weak learner, run it multiple times on (reweighted) training data, then let the learned classifiers vote
- On each iteration t:
 - weight each training example by how incorrectly it was classified
 - Learn a hypothesis h_t
 - A strength for this hypothesis a_t
- Final classifier:
 - A linear combination of the votes of the different classifiers weighted by their strength $H(X) = \operatorname{sign}\left(\sum \alpha_t h_t(X)\right)$
- Practically useful
- Theoretically interesting

 Want to pick weak classifiers that contribute something to the ensemble

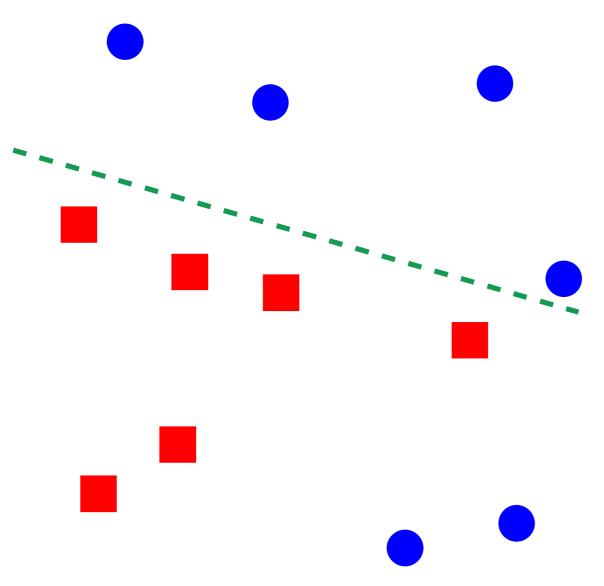


Greedy algorithm: for m=1,...,M

- Pick a weak classifier h_m
- Adjust weights: misclassified examples get "heavier"
- α_m set according to weighted error of h_m

slide by Raquel Urtasun

 Want to pick weak classifiers that contribute something to the ensemble

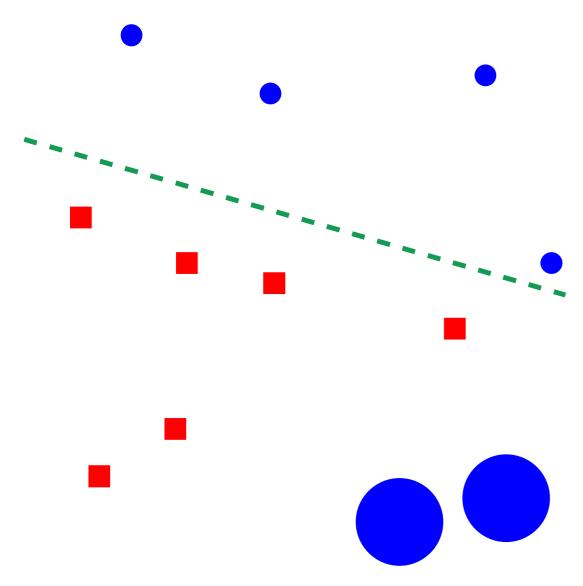


Greedy algorithm: for m=1,...,M

- Pick a weak classifier h_m
- Adjust weights: misclassified examples get "heavier"
- α_m set according to weighted error of h_m

slide by Raquel Urtasu

 Want to pick weak classifiers that contribute something to the ensemble

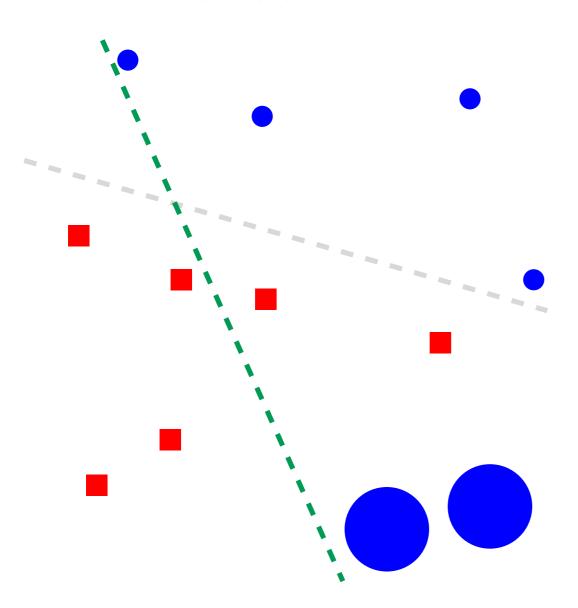


Greedy algorithm: for m=1,...,M

- Pick a weak classifier h_m
- Adjust weights: misclassified examples get "heavier"
- α_m set according to weighted error of h_m

slide by Raquel Urtasur

 Want to pick weak classifiers that contribute something to the ensemble

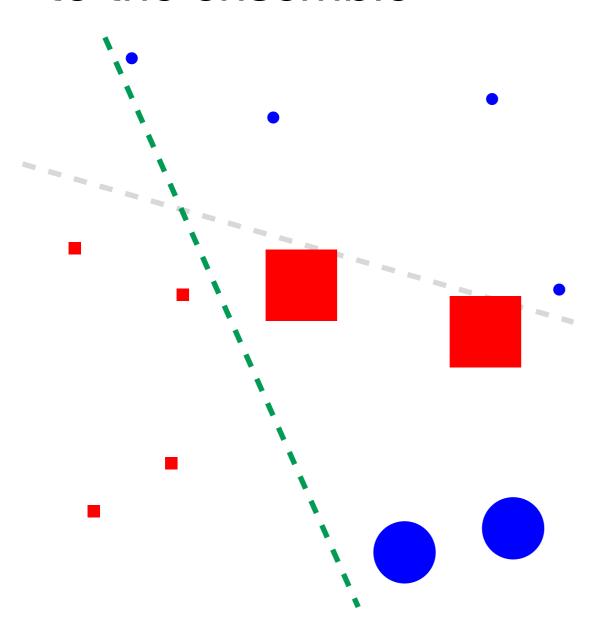


Greedy algorithm: for m=1,...,M

- Pick a weak classifier h_m
- Adjust weights: misclassified examples get "heavier"
- α_m set according to weighted error of h_m

slide by Raquel Urtasur

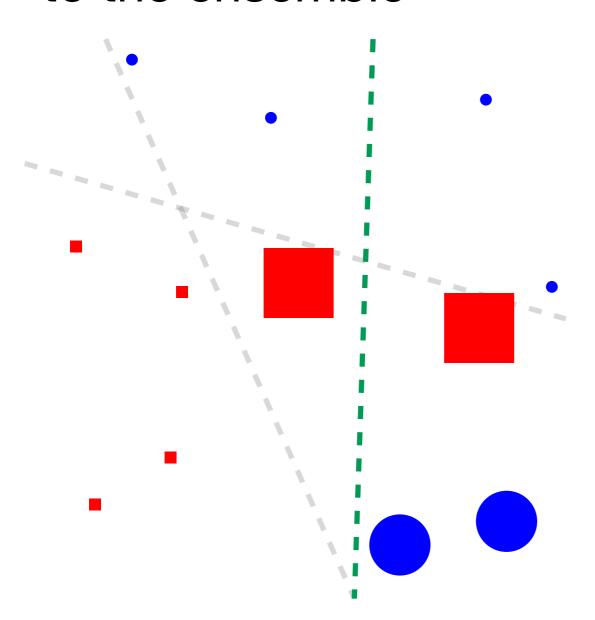
 Want to pick weak classifiers that contribute something to the ensemble



Greedy algorithm: for m=1,...,M

- Pick a weak classifier h_m
- Adjust weights: misclassified examples get "heavier"
- α_m set according to weighted error of h_m

 Want to pick weak classifiers that contribute something to the ensemble

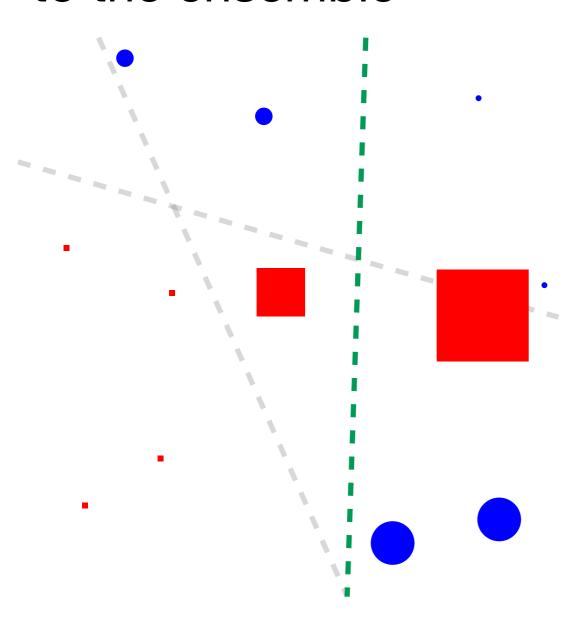


Greedy algorithm: for m=1,...,M

- Pick a weak classifier h_m
- Adjust weights: misclassified examples get "heavier"
- α_m set according to weighted error of h_m

slide by Raquel Urtasu

 Want to pick weak classifiers that contribute something to the ensemble



Greedy algorithm: for m=1,...,M

- Pick a weak classifier h_m
- Adjust weights: misclassified examples get "heavier"
 - α_m set according to weighted error of h_m

First Boosting Algorithms

- [Schapire '89]:
 - first provable boosting algorithm
- [Freund '90]:
 - "optimal" algorithm that "boosts by majority"
- [Drucker, Schapire & Simard '92]:
 - first experiments using boosting
 - limited by practical drawbacks
- [Freund & Schapire '95]:
 - introduced "AdaBoost" algorithm
 - strong practical advantages over previous boosting algorithms

The AdaBoost Algorithm

Given: $(x_1, y_1), ..., (x_m, y_m)$ where $x_i \in X, y_i \in Y = \{-1, +1\}$ Initialize $D_1(i) = 1/m$.

For t = 1, ..., T:

- Train weak learner using distribution D_t .
- Getweak classifier $h_t: X \to \mathbb{R}$.
- Choose $\alpha_t \in \mathbb{R}$.
- Update:

$$D_{t+1}(i) = \frac{D_t(i) \exp(-\alpha_t y_i h_t(x_i))}{Z_t}$$

where Z_t is a normalization factor

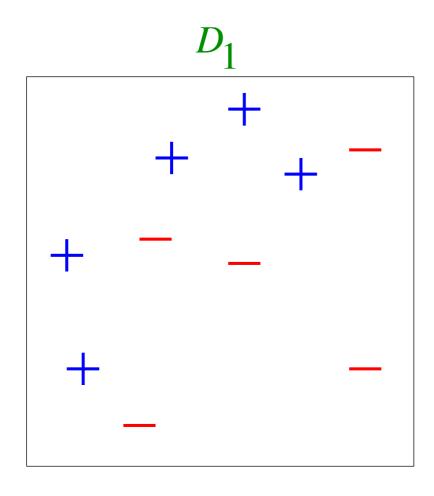
$$Z_t = \sum_{i=1}^m D_t(i) \exp(-\alpha_t y_i h_t(x_i))$$

Output the final classifier:

$$H(x) = \operatorname{sign}\left(\sum_{t=1}^{T} \alpha_t h_t(x)\right).$$

 e^{-lpha_t} if $y_i = h_t(x_i)$ e^{lpha_t} if $y_i \neq h_t(x_i)$

Toy Example

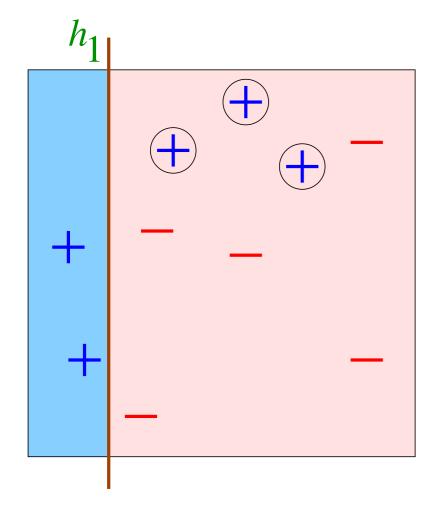


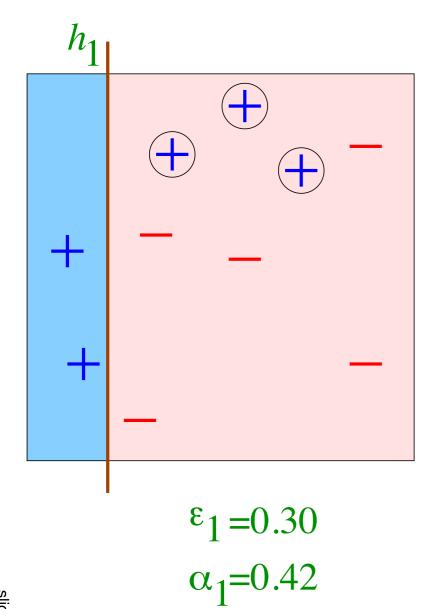
Minimize the error

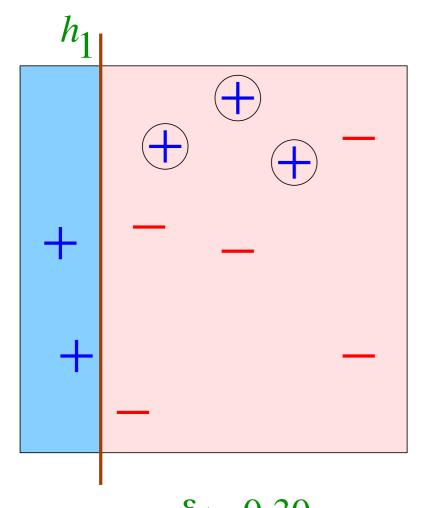
$$\epsilon_t = \Pr_{i \sim D_t} \left[h_t(x_i) \neq y_i \right]$$

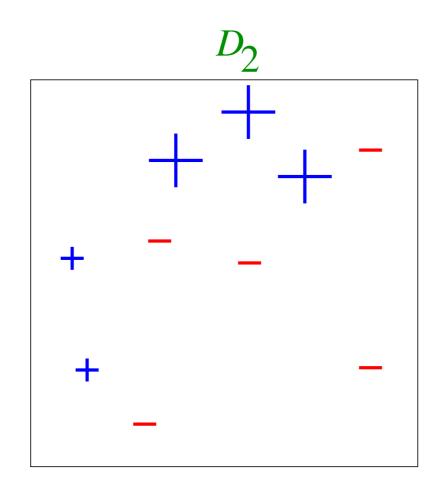
For binary h_t , typically use

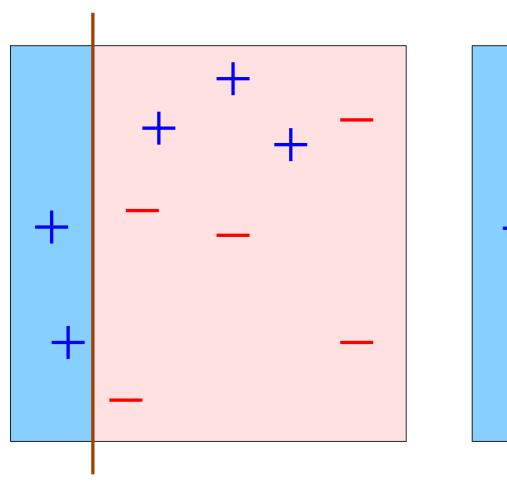
$$\alpha_t = \frac{1}{2} \ln \left(\frac{1 - \epsilon_t}{\epsilon_t} \right)$$

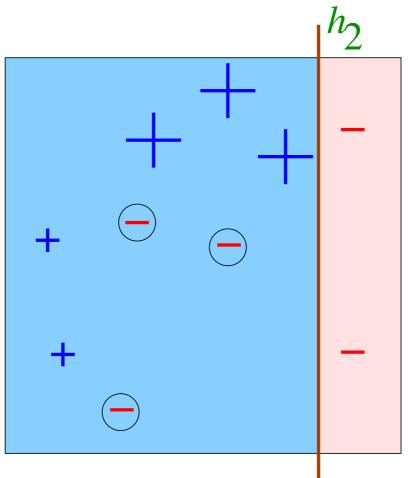


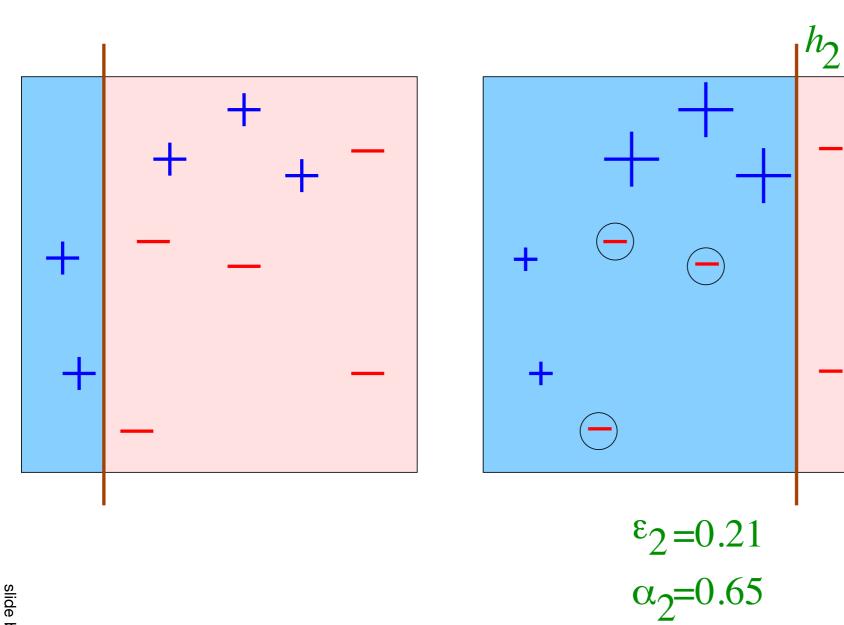


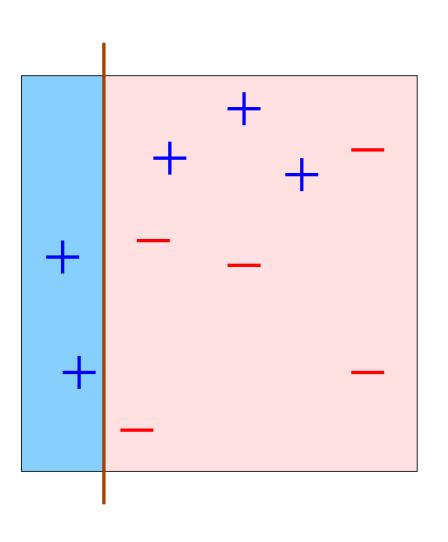


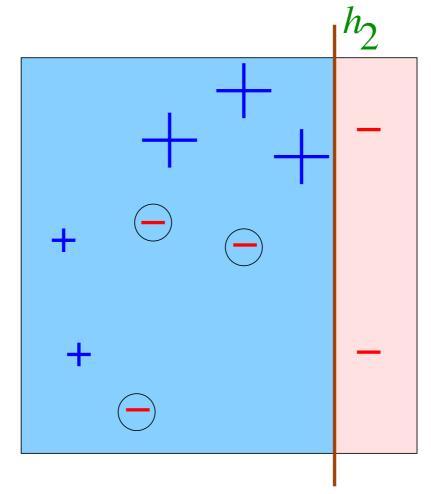


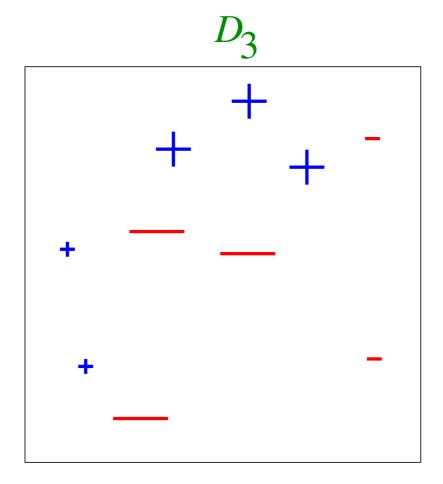




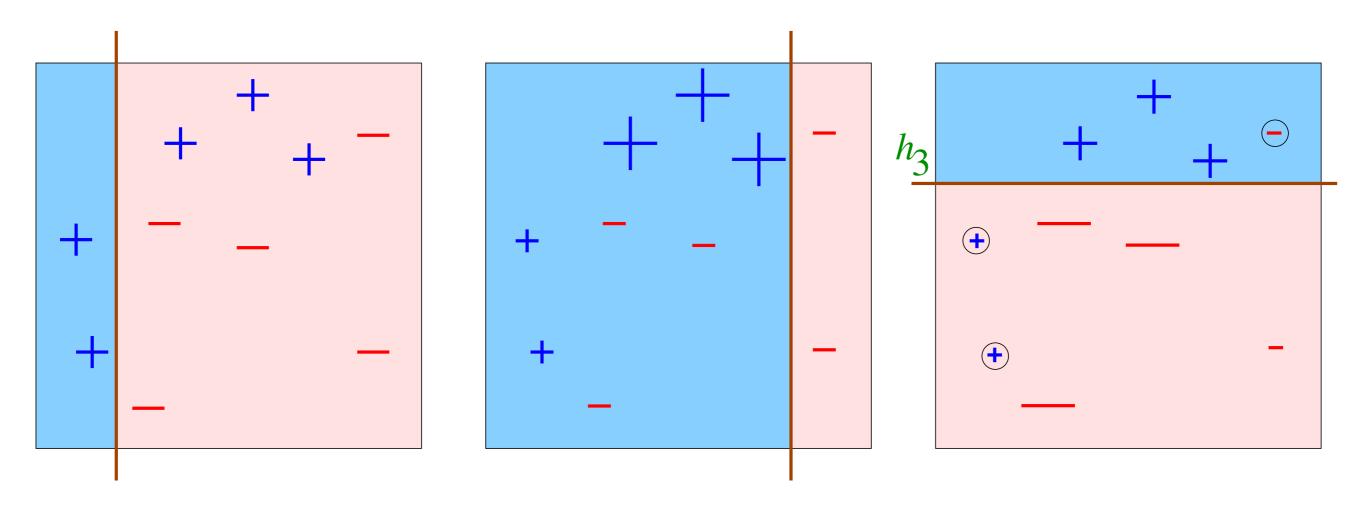


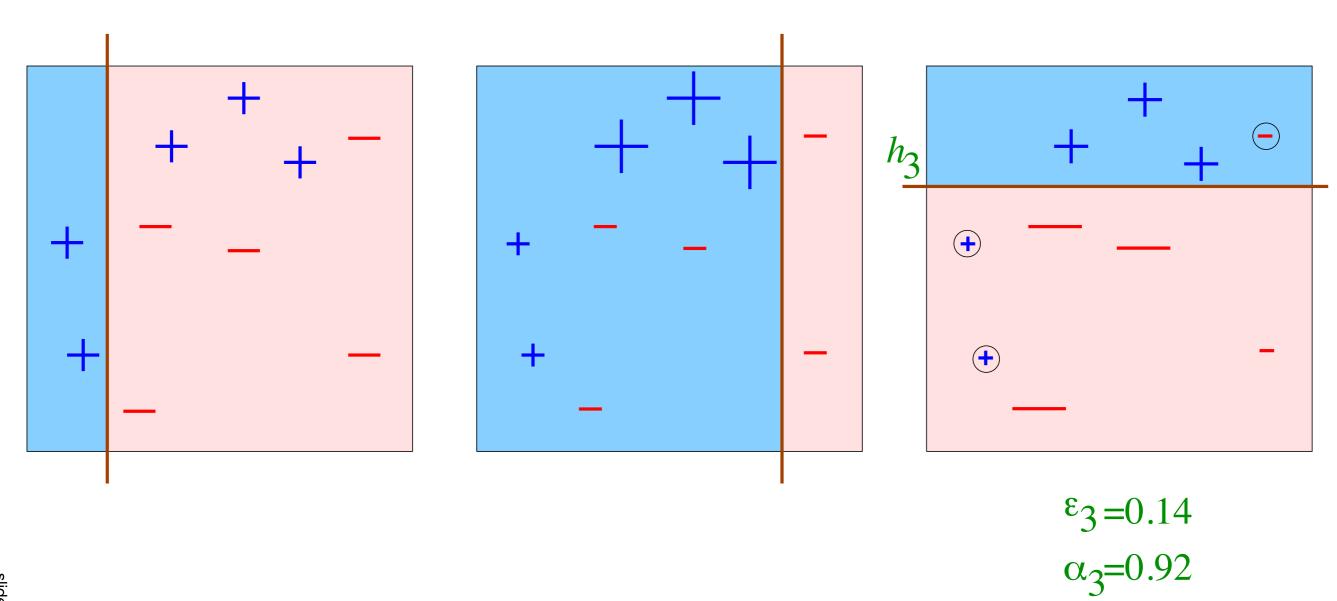







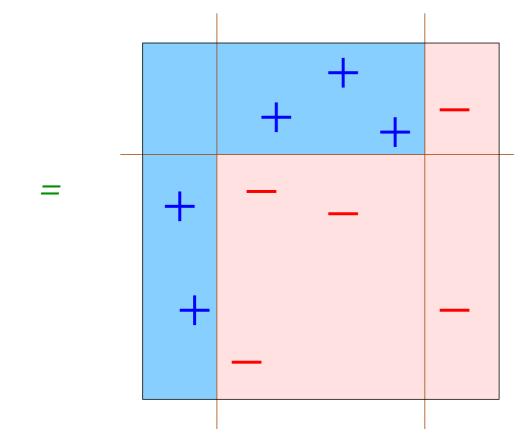
 $\epsilon_2 = 0.21$ $\alpha_2 = 0.65$





Final Hypothesis





Voted combination of classifiers

- The general problem here is to try to combine many simple "weak" classifiers into a single "strong" classifier
- We consider voted combinations of simple binary ±1 component classifiers

$$h_m(\mathbf{x}) = \alpha_1 h(\mathbf{x}; \theta_1) + \ldots + \alpha_m h(\mathbf{x}; \theta_m)$$

where the (non-negative) votes α_i can be used to emphasize component classifiers that are more reliable than others

Components: Decision stumps

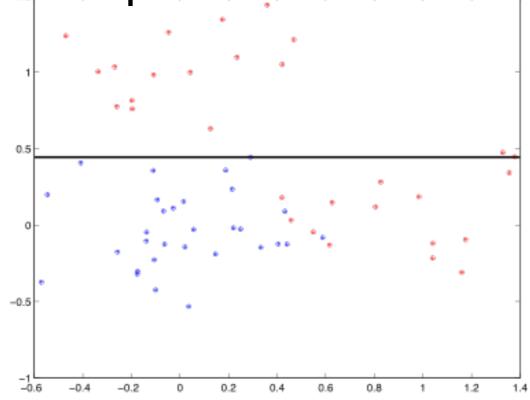
 Consider the following simple family of component classifiers generating ±1 labels:

$$h(\mathbf{x};\theta) = \operatorname{sign}(w_1 x_k - w_0)$$

where $\theta = \{k, w_1, w_0\}$. These are called decision stumps.

• Each decision stump pays attention to only a single

component of the input vector



Voted combinations (cont'd.)

• We need to define a loss function for the combination so we can determine which new component $h(x;\theta)$ to add and how many votes it should receive

$$h_m(\mathbf{x}) = \alpha_1 h(\mathbf{x}; \theta_1) + \ldots + \alpha_m h(\mathbf{x}; \theta_m)$$

 While there are many options for the loss function we consider here only a simple exponential loss

$$\sum_{i=1}^{n} \exp\{-y h_m(\mathbf{x})\}$$

Modularity, errors, and loss

Consider adding the mth component:

$$\sum_{i=1}^{n} \exp\{-y_i[h_{m-1}(\mathbf{x}_i) + \alpha_m h(\mathbf{x}_i; \theta_m)]\}$$

$$= \sum_{i=1}^{n} \exp\{-y_i h_{m-1}(\mathbf{x}_i) - y_i \alpha_m h(\mathbf{x}_i; \theta_m)\}$$

Modularity, errors, and loss

Consider adding the mth component:

$$\begin{split} &\sum_{i=1}^{n} \exp\{-y_{i}[h_{m-1}(\mathbf{x}_{i}) + \alpha_{m}h(\mathbf{x}_{i};\theta_{m})]\} \\ &= \sum_{i=1}^{n} \exp\{-y_{i}h_{m-1}(\mathbf{x}_{i}) - y_{i}\alpha_{m}h(\mathbf{x}_{i};\theta_{m})\} \\ &= \sum_{i=1}^{n} \underbrace{\exp\{-y_{i}h_{m-1}(\mathbf{x}_{i})\}}_{\text{fixed at stage } m} \exp\{-y_{i}\alpha_{m}h(\mathbf{x}_{i};\theta_{m})\} \end{split}$$

Modularity, errors, and loss

Consider adding the mth component:

$$\sum_{i=1}^{n} \exp\{-y_i[h_{m-1}(\mathbf{x}_i) + \alpha_m h(\mathbf{x}_i; \theta_m)]\}$$

$$= \sum_{i=1}^{n} \exp\{-y_i h_{m-1}(\mathbf{x}_i) - y_i \alpha_m h(\mathbf{x}_i; \theta_m)\}$$

$$= \sum_{i=1}^{n} \underbrace{\exp\{-y_i h_{m-1}(\mathbf{x}_i)\}}_{\text{fixed at stage } m} \exp\{-y_i \alpha_m h(\mathbf{x}_i; \theta_m)\}$$

 So at the mth iteration the new component (and the votes) should optimize a weighted loss (weighted towards mistakes).

Empirical exponential loss (cont'd.)

- To increase modularity we'd like to further decouple the optimization of $h(x; \theta_m)$ from the associated votes α_m
- To this end we select $h(x; \theta_m)$ that optimizes the rate at which the loss would decrease as a function of α_m

$$\frac{\partial}{\partial \alpha_m}\Big|_{\alpha_m=0} \sum_{i=1}^n W_i^{(m-1)} \exp\{-y_i \alpha_m h(\mathbf{x}_i; \theta_m)\} =$$

$$\left[\sum_{i=1}^{n} W_i^{(m-1)} \exp\{-y_i \alpha_m h(\mathbf{x}_i; \theta_m)\} \cdot \left(-y_i h(\mathbf{x}_i; \theta_m)\right)\right]_{\alpha_m = 0}$$

$$= \left[\sum_{i=1}^{n} W_i^{(m-1)} \left(-y_i h(\mathbf{x}_i; \theta_m) \right) \right]$$

Empirical exponential loss (cont'd.)

• We find $h(\mathbf{x}; \hat{\theta}_m)$ that minimizes

$$-\sum_{i=1}^{n} W_i^{(m-1)} y_i h(\mathbf{x}_i; \theta_m)$$

· We can also normalize the weights:

$$-\sum_{i=1}^{n} \frac{W_{i}^{(m-1)}}{\sum_{j=1}^{n} W_{j}^{(m-1)}} y_{i} h(\mathbf{x}_{i}; \theta_{m})$$

$$= -\sum_{i=1}^{n} \tilde{W}_{i}^{(m-1)} y_{i} h(\mathbf{x}_{i}; \theta_{m})$$

so that
$$\sum_{i=1}^{n} \tilde{W}_{i}^{(m-1)} = 1.$$

Empirical exponential loss (cont'd.)

• We find $h(\mathbf{x}; \hat{\theta}_m)$ that minimizes

$$-\sum_{i=1}^n W_i^{(m-1)}\,y_ih(\mathbf{x}_i;\theta_m)$$
 where $\sum_{i=1}^n \tilde{W}_i^{(m-1)}=1.$

• α_m is subsequently chosen to minimize

$$\sum_{i=1}^{n} \tilde{W}_{i}^{(m-1)} \exp\{-y_{i}\alpha_{m}h(\mathbf{x}_{i};\hat{\theta}_{m})\}$$

- **0)** Set $\tilde{W}_{i}^{(0)} = 1/n$ for i = 1, ..., n
- 1) At the m^{th} iteration we find (any) classifier $h(\mathbf{x}; \hat{\theta}_m)$ for which the weighted classification error ϵ_m

$$\epsilon_m = 0.5 - \frac{1}{2} \left(\sum_{i=1}^n \tilde{W}_i^{(m-1)} y_i h(\mathbf{x}_i; \hat{\theta}_m) \right)$$

is better than chance.

2) The new component is assigned votes based on its error:

$$\hat{\alpha}_m = 0.5 \log((1 - \epsilon_m)/\epsilon_m)$$

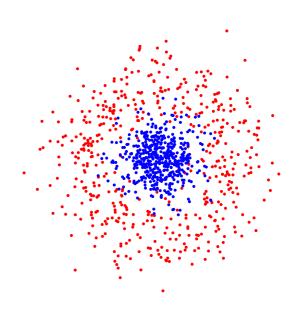
3) The weights are updated according to (Z_m) is chosen so that the new weights $\tilde{W}_i^{(m)}$ sum to one):

$$\tilde{W}_i^{(m)} = \frac{1}{Z_m} \cdot \tilde{W}_i^{(m-1)} \cdot \exp\{-y_i \hat{\alpha}_m h(\mathbf{x}_i; \hat{\theta}_m)\}$$

slide by Jiri Matas and Jan Šochman

The AdaBoost Algorithm

Given: $(x_1, y_1), \dots, (x_m, y_m); x_i \in \mathcal{X}, y_i \in \{-1, +1\}$

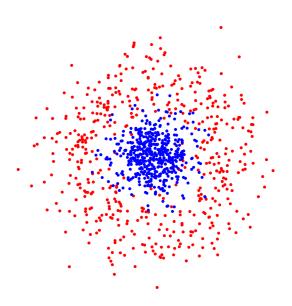


slide by Jiri Matas and Jan Šochman

The AdaBoost Algorithm

Given: $(x_1, y_1), \dots, (x_m, y_m); x_i \in \mathcal{X}, y_i \in \{-1, +1\}$

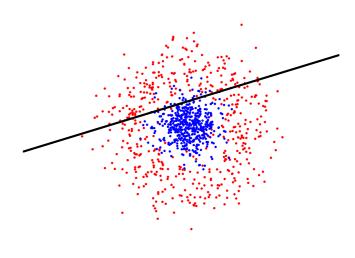
Initialise weights $D_1(i) = 1/m$



Given: $(x_1,y_1),\ldots,(x_m,y_m); x_i\in\mathcal{X},y_i\in\{-1,+1\}$ Initialise weights $D_1(i)=1/m$ For $t=1,\ldots,T$:

- Find $h_t = \arg\min_{h_j \in \mathcal{H}} \epsilon_j = \sum_{i=1}^m D_t(i) [y_i \neq h_j(x_i)]$
- If $\epsilon_t \geq 1/2$ then stop



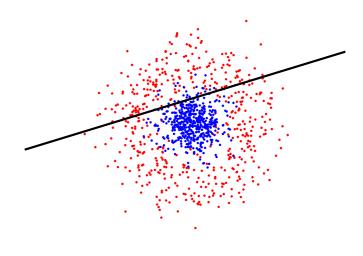


Given:
$$(x_1,y_1),\ldots,(x_m,y_m); x_i\in\mathcal{X},y_i\in\{-1,+1\}$$

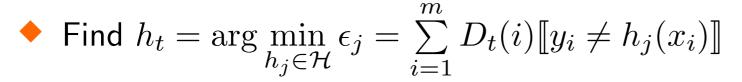
Initialise weights $D_1(i)=1/m$
For $t=1,\ldots,T$:

- Find $h_t = \arg\min_{h_j \in \mathcal{H}} \epsilon_j = \sum_{i=1}^m D_t(i) [y_i \neq h_j(x_i)]$
- If $\epsilon_t \geq 1/2$ then stop
- Set $\alpha_t = \frac{1}{2} \log(\frac{1 \epsilon_t}{\epsilon_t})$





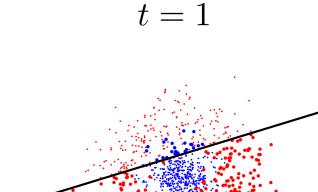
Given:
$$(x_1,y_1),\ldots,(x_m,y_m); x_i\in\mathcal{X},y_i\in\{-1,+1\}$$
 Initialise weights $D_1(i)=1/m$ For $t=1,\ldots,T$:



- If $\epsilon_t \geq 1/2$ then stop
- Set $\alpha_t = \frac{1}{2} \log(\frac{1 \epsilon_t}{\epsilon_t})$
- Update

$$D_{t+1}(i) = \frac{D_t(i)exp(-\alpha_t y_i h_t(x_i))}{Z_t}$$

where Z_t is normalisation factor



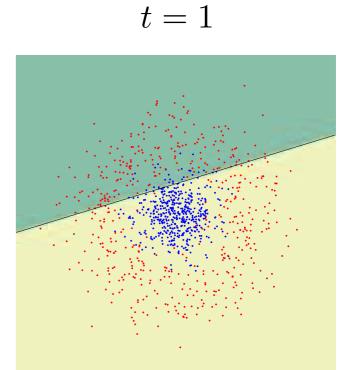
Given: $(x_1,y_1),\ldots,(x_m,y_m); x_i\in\mathcal{X},y_i\in\{-1,+1\}$ Initialise weights $D_1(i)=1/m$ For $t=1,\ldots,T$:

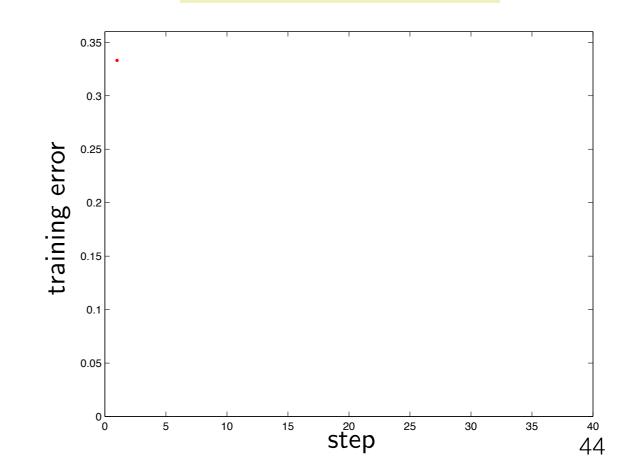
- Find $h_t = \arg\min_{h_j \in \mathcal{H}} \epsilon_j = \sum_{i=1}^m D_t(i) [y_i \neq h_j(x_i)]$
- If $\epsilon_t \geq 1/2$ then stop
- Set $\alpha_t = \frac{1}{2} \log(\frac{1 \epsilon_t}{\epsilon_t})$
- Update

$$D_{t+1}(i) = \frac{D_t(i)exp(-\alpha_t y_i h_t(x_i))}{Z_t}$$

where Z_t is normalisation factor

$$H(x) = sign\left(\sum_{t=1}^{T} \alpha_t h_t(x)\right)$$





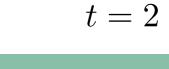
Given: $(x_1, y_1), \ldots, (x_m, y_m); x_i \in \mathcal{X}, y_i \in \{-1, +1\}$ Initialise weights $D_1(i) = 1/m$ For $t = 1, \ldots, T$:

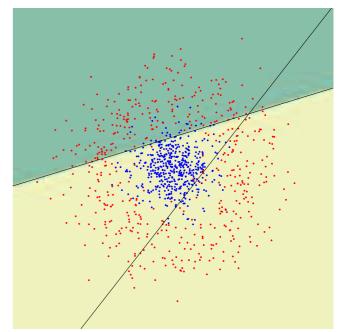
- Find $h_t = \arg\min_{h_j \in \mathcal{H}} \epsilon_j = \sum_{i=1}^m D_t(i) [y_i \neq h_j(x_i)]$
- If $\epsilon_t \geq 1/2$ then stop
- Set $\alpha_t = \frac{1}{2} \log(\frac{1 \epsilon_t}{\epsilon_t})$
- Update

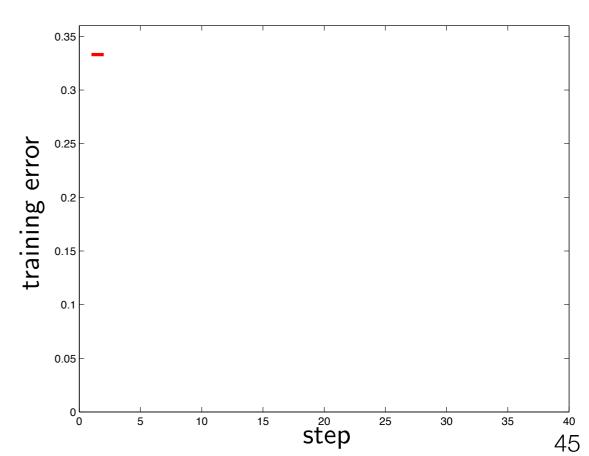
$$D_{t+1}(i) = \frac{D_t(i)exp(-\alpha_t y_i h_t(x_i))}{Z_t}$$

where Z_t is normalisation factor

$$H(x) = sign\left(\sum_{t=1}^{T} \alpha_t h_t(x)\right)$$







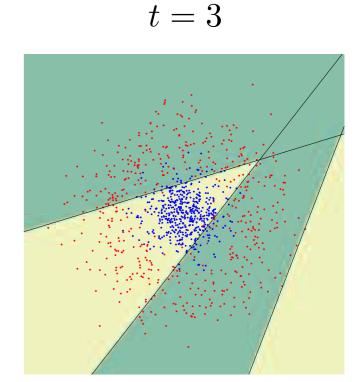
Given: $(x_1,y_1),\ldots,(x_m,y_m); x_i\in\mathcal{X},y_i\in\{-1,+1\}$ Initialise weights $D_1(i)=1/m$ For $t=1,\ldots,T$:

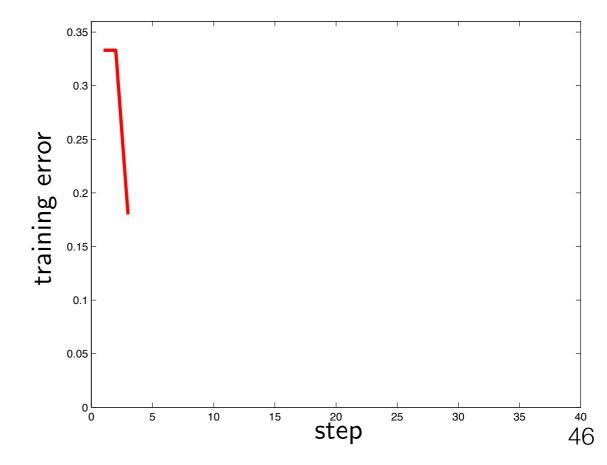
- Find $h_t = \arg\min_{h_j \in \mathcal{H}} \epsilon_j = \sum_{i=1}^m D_t(i) [y_i \neq h_j(x_i)]$
- If $\epsilon_t \geq 1/2$ then stop
- Set $\alpha_t = \frac{1}{2} \log(\frac{1 \epsilon_t}{\epsilon_t})$
- Update

$$D_{t+1}(i) = \frac{D_t(i)exp(-\alpha_t y_i h_t(x_i))}{Z_t}$$

where Z_t is normalisation factor

$$H(x) = sign\left(\sum_{t=1}^{T} \alpha_t h_t(x)\right)$$





Given: $(x_1, y_1), \ldots, (x_m, y_m); x_i \in \mathcal{X}, y_i \in \{-1, +1\}$ Initialise weights $D_1(i) = 1/m$ For t = 1, ..., T:

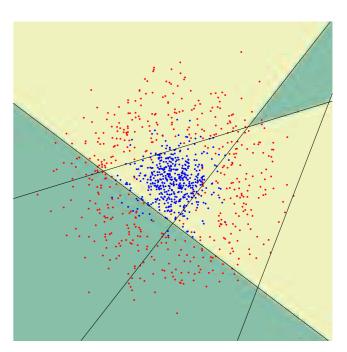
- Find $h_t = \arg\min_{h_i \in \mathcal{H}} \epsilon_j = \sum_{i=1}^n D_t(i) [y_i \neq h_j(x_i)]$
- If $\epsilon_t \geq 1/2$ then stop
- Set $\alpha_t = \frac{1}{2} \log(\frac{1-\epsilon_t}{\epsilon_t})$
- Update

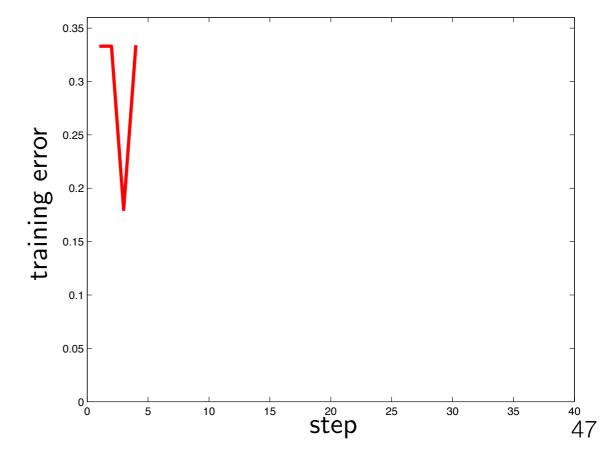
$$D_{t+1}(i) = \frac{D_t(i)exp(-\alpha_t y_i h_t(x_i))}{Z_t}$$

where Z_t is normalisation factor

Output the final classifier:
$$H(x) = sign\left(\sum_{t=1}^{T} \alpha_t h_t(x)\right)$$
 Sochman







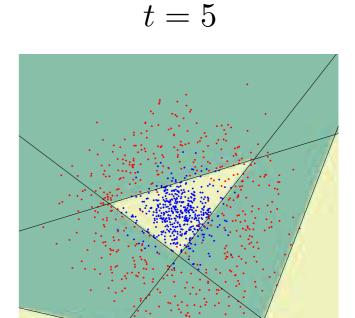
Given: $(x_1, y_1), \ldots, (x_m, y_m); x_i \in \mathcal{X}, y_i \in \{-1, +1\}$ Initialise weights $D_1(i) = 1/m$ For $t = 1, \ldots, T$:

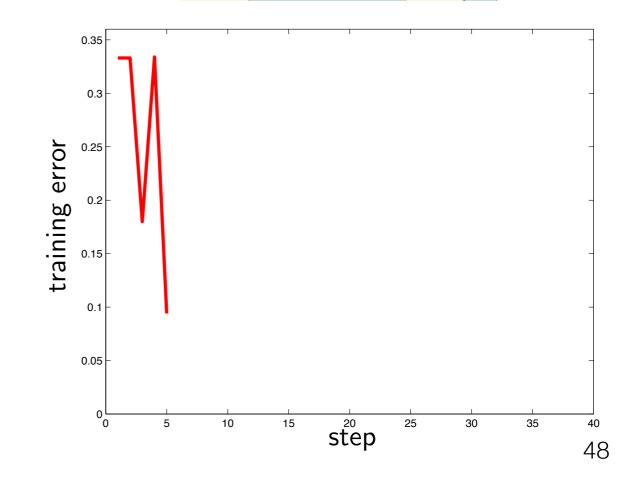
- Find $h_t = \arg\min_{h_j \in \mathcal{H}} \epsilon_j = \sum_{i=1}^m D_t(i) [y_i \neq h_j(x_i)]$
- If $\epsilon_t \geq 1/2$ then stop
- Set $\alpha_t = \frac{1}{2} \log(\frac{1 \epsilon_t}{\epsilon_t})$
- Update

$$D_{t+1}(i) = \frac{D_t(i)exp(-\alpha_t y_i h_t(x_i))}{Z_t}$$

where Z_t is normalisation factor

$$H(x) = sign\left(\sum_{t=1}^{T} \alpha_t h_t(x)\right)$$





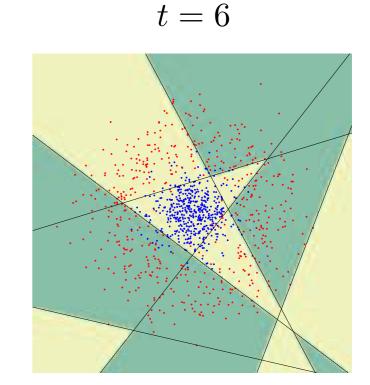
Given: $(x_1,y_1),\ldots,(x_m,y_m); x_i\in\mathcal{X},y_i\in\{-1,+1\}$ Initialise weights $D_1(i)=1/m$ For $t=1,\ldots,T$:

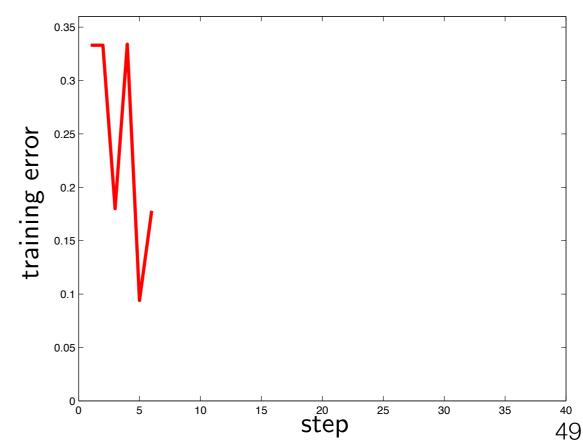
- Find $h_t = \arg\min_{h_j \in \mathcal{H}} \epsilon_j = \sum_{i=1}^m D_t(i) [y_i \neq h_j(x_i)]$
- If $\epsilon_t \geq 1/2$ then stop
- Set $\alpha_t = \frac{1}{2} \log(\frac{1 \epsilon_t}{\epsilon_t})$
- Update

$$D_{t+1}(i) = \frac{D_t(i)exp(-\alpha_t y_i h_t(x_i))}{Z_t}$$

where Z_t is normalisation factor

$$H(x) = sign\left(\sum_{t=1}^{T} \alpha_t h_t(x)\right)$$





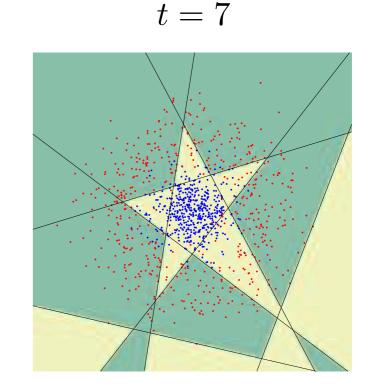
Given: $(x_1,y_1),\ldots,(x_m,y_m); x_i\in\mathcal{X},y_i\in\{-1,+1\}$ Initialise weights $D_1(i)=1/m$ For $t=1,\ldots,T$:

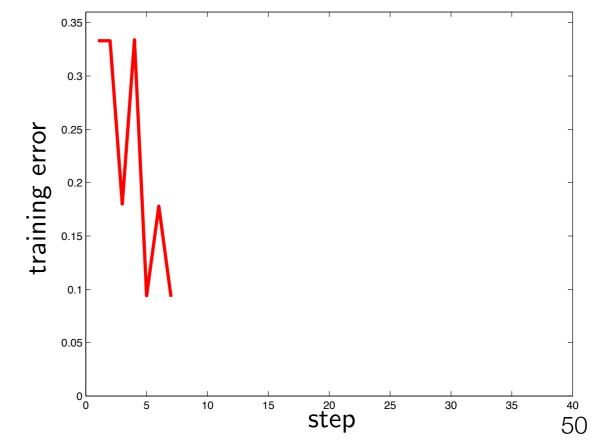
- Find $h_t = \arg\min_{h_j \in \mathcal{H}} \epsilon_j = \sum_{i=1}^m D_t(i) [y_i \neq h_j(x_i)]$
- If $\epsilon_t \geq 1/2$ then stop
- Set $\alpha_t = \frac{1}{2} \log(\frac{1 \epsilon_t}{\epsilon_t})$
- Update

$$D_{t+1}(i) = \frac{D_t(i)exp(-\alpha_t y_i h_t(x_i))}{Z_t}$$

where Z_t is normalisation factor

$$H(x) = sign\left(\sum_{t=1}^{T} \alpha_t h_t(x)\right)$$





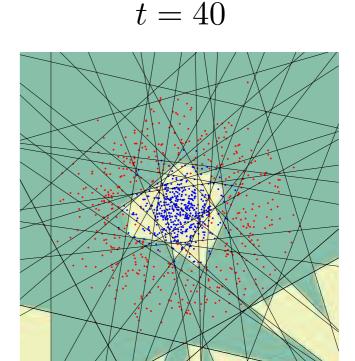
Given: $(x_1, y_1), \ldots, (x_m, y_m); x_i \in \mathcal{X}, y_i \in \{-1, +1\}$ Initialise weights $D_1(i) = 1/m$ For $t = 1, \ldots, T$:

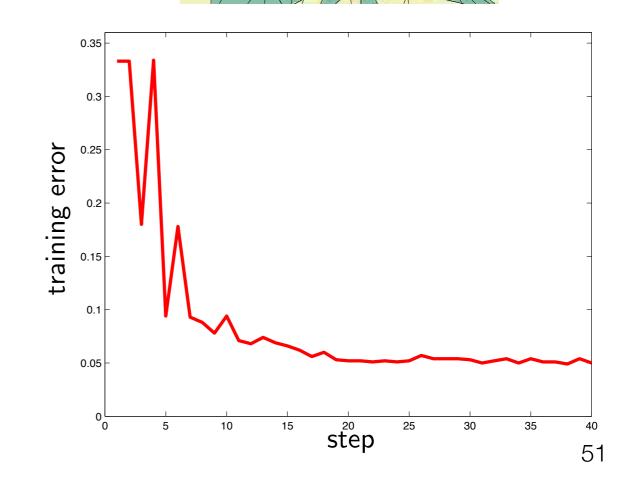
- Find $h_t = \arg\min_{h_j \in \mathcal{H}} \epsilon_j = \sum_{i=1}^m D_t(i) [y_i \neq h_j(x_i)]$
- If $\epsilon_t \geq 1/2$ then stop
- Set $\alpha_t = \frac{1}{2} \log(\frac{1 \epsilon_t}{\epsilon_t})$
- Update

$$D_{t+1}(i) = \frac{D_t(i)exp(-\alpha_t y_i h_t(x_i))}{Z_t}$$

where Z_t is normalisation factor

$$H(x) = sign\left(\sum_{t=1}^{T} \alpha_t h_t(x)\right)$$





slide by Jiri Matas and Jan Šochma

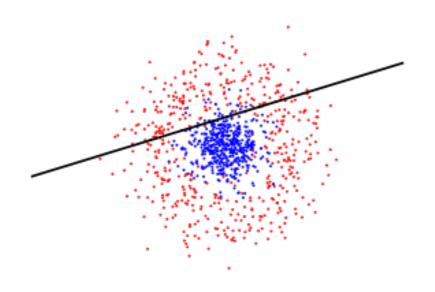
Reweighting

Effect on the training set

$$D_{t+1}(i) = \frac{D_t(i)exp(-\alpha_t y_i h_t(x_i))}{Z_t}$$

$$exp(-\alpha_t y_i h_t(x_i)) \begin{cases} < 1, & y_i = h_t(x_i) \\ > 1, & y_i \neq h_t(x_i) \end{cases}$$

- → Increase (decrease) weight of wrongly (correctly) classified examples
- \Rightarrow The weight is the upper bound on the error of a given example
- \Rightarrow All information about previously selected "features" is captured in D_t



slide by Jiri Matas and Jan Šochma

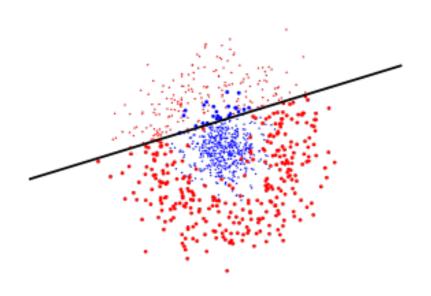
Reweighting

Effect on the training set

$$D_{t+1}(i) = \frac{D_t(i)exp(-\alpha_t y_i h_t(x_i))}{Z_t}$$

$$exp(-\alpha_t y_i h_t(x_i)) \begin{cases} < 1, & y_i = h_t(x_i) \\ > 1, & y_i \neq h_t(x_i) \end{cases}$$

- → Increase (decrease) weight of wrongly (correctly) classified examples
- → The weight is the upper bound on the error of a given example
- \Rightarrow All information about previously selected "features" is captured in D_t



slide by Jiri Matas and Jan Šochmaı

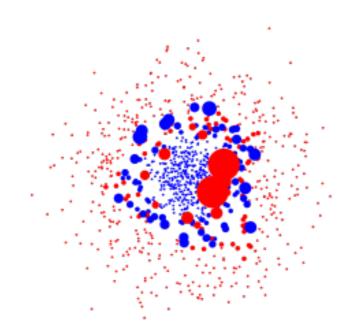
Reweighting

Effect on the training set

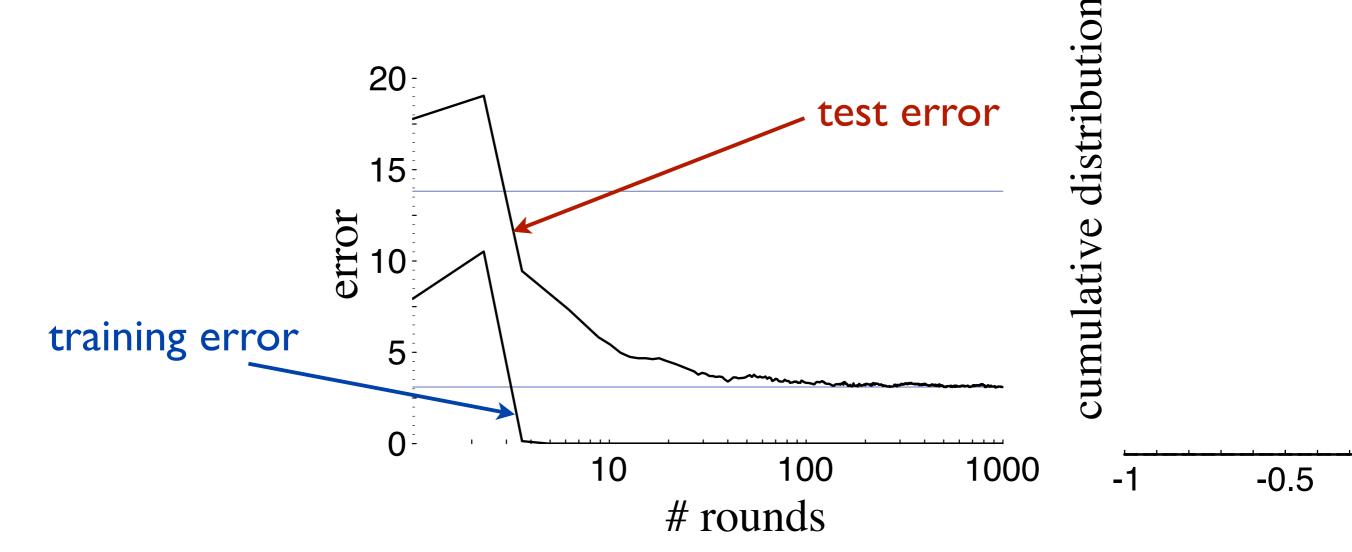
$$D_{t+1}(i) = \frac{D_t(i)exp(-\alpha_t y_i h_t(x_i))}{Z_t}$$

$$exp(-\alpha_t y_i h_t(x_i)) \begin{cases} < 1, & y_i = h_t(x_i) \\ > 1, & y_i \neq h_t(x_i) \end{cases}$$

- → Increase (decrease) weight of wrongly (correctly) classified examples
- ⇒ The weight is the upper bound on the error of a given example
- \Rightarrow All information about previously selected "features" is captured in D_t



Boosting results - Digit recognition



- Boosting often (but not always)
 - Robust to overfitting
 - Test set error decreases even after training error is zero


Applicationtionetections

- Training Data
 - 5000 faces
 - All frontal
 - 300 million non-faces
 - 9500 non-face images



Application: Detecting Faces

- Problem: find faces in photograph or movie
- Weak classifiers: detect light/dark rectangle in image



Many clever tricks to make extremely fast and accurate

Boosting vs. Logistic Regression

Logistic regression:

Minimize log loss

$$\sum_{i=1}^{m} \ln(1 + \exp(-y_i f(x_i)))$$

Define

$$f(x) = \sum_{j} w_{j} x_{j}$$

where x_j predefined features (linear classifier)

• Jointly optimize over all weights $w_0, w_1, w_2, ...$

Boosting:

Minimize exp loss

$$\sum_{i=1}^{m} \exp(-y_i f(x_i))$$

Define

$$f(x) = \sum_{t} \alpha_t h_t(x)$$

where $h_t(x)$ defined dynamically to fit data (not a linear classifier)

• Weights α_t learned per iteration t incrementally

Boosting vs. Bagging

Bagging:

- Resample data points
- Weight of each classifier is the same
- Only variance reduction

Boosting:

- Reweights data points (modifies their distribution)
- Weight is dependent on classifier's accuracy
- Both bias and variance reduced – learning rule becomes more complex with iterations

Next Lecture: K-Means Clustering